Confero Technologies, SIA Registration No.: 40203176720 23 Elizabetes St., Riga, LV-1010, Latvia Tel.: +371 6777 5111 info@confero.tech www.confero.tech



ComplyTrack Creatio

Ensuring compliance with the requirements of the regulator (KYC, AML, CTF, legislation and industry standards)

Version 1.0

User's Manual





List of Content

1.	Introduction	4
2.	Accounts	5
3.	Contacts	10
4.	Questionnaire	14
4.1.	Questionnaire card	14
4.2.	Card Questionnaire Appendix	18
5.	Incidents	22
6.	Risk cases	25
6.1.	Client blocking	26
6.2.	Suspicious request	29
6.3.	Third party request: Partner request	32
6.4.	Third party request: State authority request	36
6.5.	Changes in customer file	39
6.6.	Client CDD/EDD	43
6.7.	New customer product risk assessment	46
6.8.	Transaction monitoring	50
6.9.	Client onboarding	53
7.	Documents	58
8.	Scoring models	61
9.	Risk scoring	63
10.	Sanctions list	66
11.	Regular check	69
12.	Configurable System Details	72
12.1.	Status change process	72
12.2.	Attachments and notes	72
12.3.	Details	73
12.4.	Setting up access rights	74
12.5.	Approval process	74



12.6.	Description of fields and settings in lookup Risk case - Type	75
12.7.	Management of Characteristics in Questionnaire	79
12.8.	Automated adding of Characteristics	80
12.9.	Report on Person's Sanction List Match	81
12.10.	Detail Person screening	82
12.11.	Universal validations	83



1. Introduction

ComplyTrack Creatio provides a unique set of functions and online processes necessary for ensuring prevention and combatting of money laundering and terrorism financing. The close relations with other Creatio objects (processes, persons, documents) ensures maximum automation in the course of processing of compliance incidents, provide any investigation with a full set of the necessary information, ensure control of execution of the decisions aimed at mitigation of compliance risks.

Key features of the system:

- incident registration
- initiation of risk cases
- pre-configured online processes
- document management
- questionnaire management and version control
- checking matches with control lists
- determining client's risk score
- ensuring control

With its wide range of features, ComplyTrack Creatio app makes compliance functions and processes simple, transparent and manageable.

ComplyTrack Creatio system is designed to be used as a single universal tool for internal control of risks in a company of any size. This compliance management system is developed on Creatio platform, which enables configuration for modelling and automation of any specific business processes of the company and flexible adaptation of the system to the needs of your business. The app can be used for automation of compliance with other requirements of the regulator (legislation, industry standards). Universal functionality of the app makes it a convenient tool in the internal control system of any company.

This user manual describes the following sections: ComplyTrack Creatio: Accounts, Contacts, Questionnaire, Incidents, Risk cases, Documents, Scoring models, Risk scoring, Sanctions list, Regular check.

The basic functionality of Creatio is available at company's website https://academy.creatio.com



2. Accounts

All the information about the client companies, partners, contractors or suppliers, with whom interaction is taking place or is expected to happen should be stored in one place, contain all the latest data and be available at any given moment. In section Accounts, one can run record of contact data, track interrelations of the companies, group them by various parameters and analyse the statistics.

This section contains several layouts:

register of accounts. Shows information about the accounts as a list of entries. List and purpose of the columns of the register are provided in description of account page.

account analytics. Shows charts, separate indicators and ratings used for analysis of accounts.

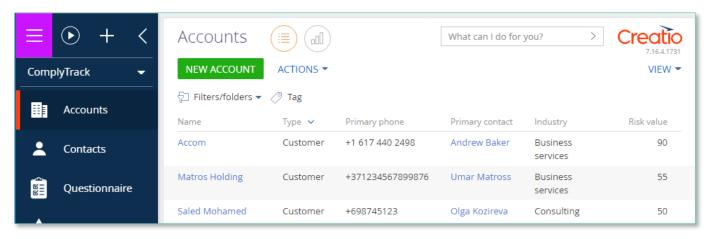


Image 1. View of Accounts section

Accounts card consists of a set of fields of general data, as well as several tabs. In order to create new entry, click

NEW ACCOUNT

and fill in the fields on the page.

Field	Description
Profile fields	
Name*	Text field
Туре	Type of the account Value from lookup Account types
Code	Autofill according to autonumbering of entries of Account code mask
Owner	Value from section Contacts
Web	Website address Copy on the detail Communication options



Field	Description	
Primary phone	Phone number Copy on the detail Communication options	
Category	Category of the account Value from lookup Account categories	
Industry	Account's industry type Value from lookup Industries	
Primary contact	Primary contact of the Accounts Value from section Contacts One can add new contact through a mini-card that will be saved in section Contacts	
Full job title	Text field	
Mobile phone	Mobile phone number of Primary contact	
Email	Email of Primary contact	
Tab Account info		
Also known as	Text field	
Segmentation (bloc	k of fields)	
No. of employees	Value from lookup No. of employees	
Annual revenue	Value from lookup Annual revenue	
Business entity	Value from lookup Ownership types	
Communication options	Communication options (detail) Value from lookup Communication option types Registers communication options with the account	
Addresses	Addresses (detail) Value from lookup Address types One can add address of account and indicate the type of address	
Banking details	Banking details (detail)	
	By clicking $^+$ one can enter banking details in a special form	
Noteworthy events	Noteworthy events (detail) Value from lookup Noteworthy event types	
Tab Contacts and Structure		
Organizational structure	Organizational structure (detail) One can add organisational structure of the company	
Contacts	Contacts (detail) Form of registration of a new contact of Accounts	
Portal users	Portal users (detail) One can add users of portal version of the system	
Tab Compliance		

Client risk (block of fields)



Field	Description
Identified by	Value from lookup Account identified by
Risk level	Value from lookup Client risk level Attributed automatically according to the value in the field Risk value
Blacklisted	Checkbox
Risk value	Attributed automatically from the Risk case
Risk factors	Risk factors (detail) Value from lookup Risk factors
Related countries	Related countries (detail) One can add the country of the account Value from lookup Related countries types
Restrictions	Restrictions (detail) Value from lookup Restriction types
Products	Products (detail) Contains information about the products used by the account Value from lookup Risk scoring product
Questionnaires	Questionnaires (detail) One can add a new questionnaire of the Account Value from lookup Questionnaire type
Tab Timeline	
	Timeline of all activities related to this Account
Tab Documents	
Documents	Documents (detail) One can add a new document of the Account by clicking + After saving the document will be available in Documents
Tab Connected to	
Connected to	Connected to (detail) One can add a type of relation with the Account by clicking + Fill in the relation, indicating a value from lookup Relationship types In the lookup, the allowed types of relations are set
Tab History	
Activities	Activities (detail) Displays all activities related to Account One can add a new activity by filling in the card Activities
Calls	Calls (detail) Displays all calls related to Account
Email	Email (detail) Displays all emails related to this Account One can create a new email by clicking +



Field	Description
Tab Risk cases	
Risk cases	Risk cases (detail) One can add a new Risk case by clicking + Value from lookup Risk case - Type
Tab Finance paran	neters
Finance parameters	Finance parameters (detail) Detail is intended for displaying financial parameters Use lookup Finance parameter type
Finance parameters compare	Finance parameters compare (detail) One can configure control over the parameters by their threshold values Use lookups Finance parameter type, Comparison type
Tab Attachments	and notes
Attachments	Attachments (detail) Intended for storing files and links related to this Account
Notes	Notes (detail) Detail is intended for storing any additional text type information Text of the notes can be edited and formatted Upon switching to another tab of the page, the system saves the information on the detail
Tab Audit	
Created by	Author of the entry Value from section Contacts Generated by the system automatically upon initially saving the card Read only
Created on	Date and time of creation Generated by the system automatically upon initially saving the card Read only Value from calendar
Modified by	Last person who modified the entry Value from section Contacts Generated by the system automatically each time upon saving the card Read only
Modified on	Date and time the entry was last modified Value from calendar Generated by the system automatically each time upon saving the card Read only
Tab Feed	
Feed	The tab displays chat history among the employees regarding the Account



Configurable lookups

The system provides several configurable lookups which are used upon filling in the card Accounts:

- Account (contact) role
- Account categories
- Account identified by
- Account types
- Annual revenue
- High risk business activity
- Industries
- No. of employees
- Ownership types
- Password type
- Restriction types
- Risk factor
- Risk scoring product
- System administration object usage
- Related countries types



3. Contacts

All the information about the clients, partners, contractors or suppliers, with whom interaction is taking place or is expected to happen should be stored in altogether in Contacts section.

This section contains several layouts:

register of contacts. Shows information about the contacts as a list of entries. List and purpose of the columns of the register are provided in description of contact page.

contact analytics. Shows charts, separate indicators and ratings used for analysis of contacts.

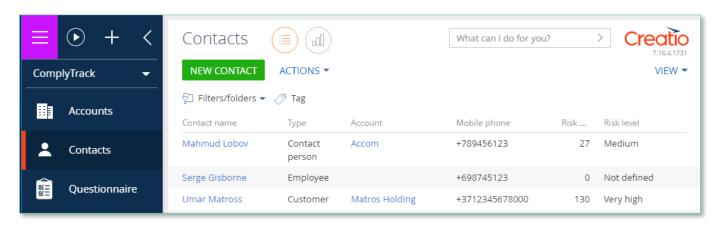


Image 2. Section Contacts view

Contact card consists of a set of fields of general data, as well as several tabs. In order to create new entry, click NEW CONTACT and fill in the fields on the page.

Field	Description
Profile fields	
Full name *	Text field
Code	Autofill According to autonumbering of entries of ContactCodeMask
Full job title	Text field
Mobile phone	Mobile phone number Copy on the detail Communication options
Business phone	Mobile phone number Copy on the detail Communication options
Email	Email address



Field	Description	
Tab Contact info		
Туре	Value from lookup Contact types	
Title	Value from lookup Salutations	
Age	Read only Filled in automatically based on the date indicated on the detail Noteworthy events	
Owner	Value from section Contacts	
Gender	Value from lookup	
Preferred language	Value from lookup Preferred languages	
Communication options	Communication options (detail) Value from lookup Communication option types Records the types of communication options with the contact	
Addresses	Addresses (detail) Value from lookup Address types One can add address of contact and indicate the type of address	
Noteworthy events	Noteworthy events (detail) Value from lookup Noteworthy event types	
Connected to	Connected to (detail) One can add a type of relation with the Account or Contact by clicking + Fill in the relation, indicating a value from lookup Relationship types In the lookup, the allowed types of relations are set	
Tab Current employ	yment	
Job title	Value from lookup Job titles	
Department	Value from lookup Departments	
Full job title	Text field	
Role	Value from lookup Contact roles	
Job experience	Job experience (detail) One can add a history of change of positions by filling in the form Job experience of contact	
Tab Compliance		
Client risk (block of fields)		
Identified by	Value from lookup Account identified by	
Risk level	Value from lookup Client risk level Generated automatically based on the value in the field Risk value	
Risk value	Generated automatically from Risk case	
Blacklisted	Checkbox	
Risk factors	Risk factors (detail) Value from lookup Risk factors	



Field	Description	
Related countries	Related countries (detail) One can add the country of the contact Value from lookup Related countries types	
Restrictions	Restrictions (detail) Value from lookup Restriction types	
Products	Products (detail) Contains information about the products used by the Contact Value from lookup Risk scoring product	
Questionnaires	Questionnaires (detail) One can add a new questionnaire of the Contact Value from lookup Questionnaire type	
Tab Timeline		
	Timeline of all activities related to this Contact	
Tab Documents		
Documents	Documents (detail) One can add a new document of the Contact by clicking + After saving the document will be available in Documents	
Tab History		
Activities	Activities (detail) Displays all activities related to Contact One can add a new activity by filling in the card Activities	
Calls	Calls (detail) Displays all calls related to Contact	
Email	Email (detail) Displays all emails related to this Account One can create a new email by clicking +	
Tab Risk cases		
Risk cases	Risk cases (detail) One can add a new Risk case by clicking + Value from lookup Risk case - Type	
Tab Finance parameters		
Finance parameters	Finance parameters (detail) Detail is intended for displaying financial parameters Use lookup Finance parameter type	
Finance parameters compare	Finance parameters compare (detail) One can configure control over the parameters by their threshold values Use lookups Finance parameter type, Comparison type	
Tab Attachments a	nd notes	
Attachments	Attachments (detail)	



Field	Description
	Intended for storing files and links related to this Contact
Notes	Notes (detail) Detail is intended for storing any additional text type information Text of the notes can be edited and formatted Upon switching to another tab of the page, the system saves the information on the detail
Tab Audit	
Created by	Author of the entry Value from section Contacts Generated by the system automatically upon initially saving the card Read only
Created on	Date and time of creation Generated by the system automatically upon initially saving the card Read only Value from calendar
Modified by	Last person who modified the entry Value from section Contacts Generated by the system automatically each time upon saving the card Read only
Modified on	Date and time the entry was last modified Value from calendar Generated by the system automatically each time upon saving the card Read only
Tab Feed	
Feed	The tab displays chat history among the employees regarding the Contact

Configurable lookups

The system provides several configurable lookups which are used upon filling in the card Contact:

- Contact roles
- Contact types
- Departments
- Job titles
- Reasons for job change
- Salutations



4. Questionnaire

This section is intended for creating and storing digital questionnaires for various types of clients and their authorised representatives.

This section provides:

- management of versions of questionnaires and their types (client's questionnaire, information on the principal business partners, investment questionnaire etc.);
- control over amendments in questionnaire data (including online approval process of the amendments);
- using questionnaire data for determining client's risk profile.

The section is of standard structure that does not change in comparison to the basic version. Standard registry view of this section is provided below:

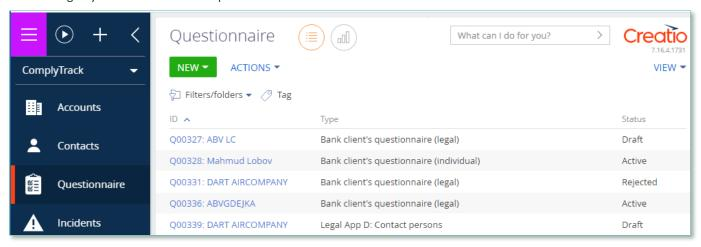


Image 3. Section Questionnaire view

4.1. Questionnaire card

Questionnaire card consists of a set of fields of general data, as well as several tabs. Sets of fields for Account questionnaire and Contact questionnaire are similar. It is specified in the description if the detail is placed only on one or the other form.

In order to create new entry, click new entry, click new entry, click fields on the page.

Field	Description
Profile fields	
Number	Unique number of the questionnaire The field is filled in automatically in accordance with the set template Read only
Client	Value from section Accounts or Contacts Mandatory field



Field	Description
Signed by representative	Text field
Received by employee	Choose from lookup Employee
Parent questionnaire	Filled in automatically in type Questionnaire type Read only
Туре	Filled in automatically Read only
Version	Filled in automatically Read only
Signed on	Date of signing the questionnaire Value from calendar
Received on	Date of receiving the questionnaire Value from calendar
Status	Questionnaire status Value from lookup Questionnaire status Value by default – Draft The process of changing the stages is described in clause 12.1 Status change process
Tab General	
GENERAL INFORMATION	Parameters (detail) One can add additional information about the client Value from lookup Characteristics
	Contact information (detail) One can add contact information Value from lookup Communication option types
	Addresses (detail) One can add client's address Value from lookup Address types
TAX RESIDENCE SELF- SERTIFICATION	Parameters (detail) One can add additional parameters of client's residence Value from lookup Characteristics
CUSTOMER'S CONTACT PERSON	Related persons (detail) One can add client's contact person Form Related persons in questionnaire
PURPOSE OF ESTABLISHING THE BUSINESS RELATIONSHIP	Account opening reason (detail) One can indicate reasons for opening an account Value from lookup Questionnaire opening reason
	Products and services (detail) One can choose the necessary products and services



Field	Description
	Value from lookup Products & Services
PLANNED TRANSACTION VOLUMES	Transaction currencies (detail) One can choose the currency the client is operating with Value from lookup Currency
	Parameters (detail) One can add additional information Value from lookup Characteristics
CUSTOMER ECONOMIC ACTIVITIES	Parameters (detail) One can add additional information about the economic activity of the client Value from lookup Characteristics
	Activities according to NACE (detail) One can indicate a field of economic activity of the client Value from lookups Questionnaire: NACE Classification, NACE Division, NACE Group
	High risk business activity (detail) One can indicate high risk business activity of the client Value from lookup High risk business activity
ORIGIN AND SOURCES OF THE CUSTOMER'S FUNDS	Income source (detail) One can choose the source of income of the client Value from lookup Questionnaire income source
	Parameters (detail) One can add additional information about the client's income Value from lookup Characteristics
	Accounts in other financial institutions (detail) One can add additional accounts of the client
CUSTOMER'S MAIN BUSINESS PARTNERS	Products and services sell countries (detail) One can add a country and indicate the services
	Incoming payments (detail) Form Questionnaire payments
	Countries where products and services are bought (detail) One can add a country and indicate the services
	Outgoing payments (detail) Form Questionnaire payments
	Parameters (detail) One can indicate additional information about the principal business partners of the client Value from lookup Characteristics
RECOMMENDATIONS	Parameters (detail)



Field	Description
	One can indicate additional recommendations about the client Value from lookup Characteristics
SHAREHOLDERS AND BENEFICIAL OWNERS	Owners and beneficiaries (detail) One can add client's beneficiaries
	Parameters (detail) One can indicate additional information about the client's beneficiaries Value from lookup Characteristics
REPUTATION	Parameters (detail) One can indicate additional information about the reputation of the client Value from lookup Characteristics
Tab Relations	
Subordinate questionnaires	Subordinate questionnaires (detail) Displays all the subordinate questionnaires related to this questionnaire One can add a document by clicking + Value from lookup Questionnaire type
Related documents	Related documents (detail) Displays all the documents related to this questionnaire One can add a document by clicking +
Tab Attachments and	notes
Attachments	Attachments (detail) Intended for storing files and links related to this Questionnaire
Notes	Notes (detail) Detail is intended for storing any additional text type information Text of the notes can be edited and formatted Upon switching to another tab of the page, the system saves the information on the detail
Tab Audit	
Created by	Author of the entry Value from section Contacts Generated by the system automatically upon initially saving the card Read only
Created on	Date and time of creation Generated by the system automatically upon initially saving the card Read only Value from calendar
Modified by	Last person who modified the entry Value from section Contacts Generated by the system automatically each time upon saving the card Read only
Modified on	Date and time the entry was last modified Value from calendar



Field	Description
	Generated by the system automatically each time upon saving the card Read only
Tab Approvals	
Approvals	Standard process of approval For more detailed information see description in clause 12.5 Approval process
Tab Feed	
Feed	The tab displays chat history among the employees regarding this document

NB!

The name of the questionnaire is generated according to the mask Questionnaire number + Customer.

When a questionnaire is imported through integration with a blank field "Customer", while all the information is available in parameters, then the title is filled in with the number and one of the parameters indicated as Displayed value. The setting that fills in information from the parameters can be turned off in the lookup Questionnaire version, on a detail Characteristics in questionnaire version, in the field Displayed value.

4.2. **Card Questionnaire Appendix**

Card Questionnaire Appendix consists of a set of fields of general data, as well as several tabs. Sets of fields for Account questionnaire and Contact questionnaire are the same. There are four types of Appendixes to the Account questionnaire provided in the system:

- Legal App A: Beneficiary
- Legal App B: Attorney
- Legal App C: Tax residence
- Legal App D: Contact persons

And two types of Appendixes to the Contact questionnaire:

- Individual App A: Attorney
- Individual App B: Business activity

In order to create a new entry, go to the main questionnaire, open tab Relations, find detail Subordinate questionnaires and click + , then choose the type Questionnaire appendix and fill in the necessary fields on the page.

Field	Description
Profile fields	
Number	Unique questionnaire number Field is filled in automatically in accordance with the set template Read only
Client	Value from section Accounts or Contacts Mandatory field



Field	Description
Signed by representative	Text field
Received by employee	Value from lookup Employees
Parent questionnaire	Filled in automatically in type Questionnaire type Read only
Туре	Filled in automatically Read only
Version	Filled in automatically Read only
Signed on	Date of signing the questionnaire Value from calendar
Received on	Date of receiving the questionnaire Value from calendar
Status	Questionnaire status Value from lookup Questionnaire status Value by default – Draft The process of changing the stages is described in clause 12.1 Status change process
Tab General	
Information about beneficiary control	Questionnaire type Legal App A: Beneficiary
	Parameters (detail) One can add additional information about the relation with the Account Value from lookup Characteristics
Common information about beneficiary	Questionnaire Legal App A: Beneficiary
	Parameters (detail) One can indicate general information about the beneficiary Value from lookup Characteristics
Tax residence definition	Questionnaire Legal App C: Tax residence Questionnaire Legal App A: Beneficiary
	Parameters (detail) One can indicate additional information about residency of the Account Value from lookup Characteristics
	Additional tax residence (detail) One can indicate additional residencies of the Account
Beneficiary business &	Questionnaire Legal App A: Beneficiary
personal activity	Parameters (detail) One can add additional information about the activity of the beneficiary Value from lookup Characteristics



Field	Description
	Risk individual activity (detail) Value from lookup High risk business activity
Attorney persons for contacts with bank	Questionnaire Legal App B: Attorney Questionnaire Individual App A: Attorney
	Attorneys in questionnaire (detail) One can add attorneys Form Attorneys in questionnaire
Contact persons for cooperation with the	Questionnaire Legal App D: Contact persons
bank	Related persons (detail) One can add related persons Form Related persons in questionnaire
Business activity	Questionnaire Individual App B: Business activity
	Parameters (detail) One can indicate additional information about economic activity of the client Value from lookup Characteristics
	Activities according to NACE (detail) One can indicate field of activity of the client Value from lookups Questionnaire: NACE Classification, NACE Division, NACE Group
	High risk business activity (detail) One can indicate high risk business activity of the client Value from lookup High risk business activity
Tab Attachments and r	notes
Attachments	Attachments (detail) Intended for storing files and links related to this Questionnaire
Notes	Notes (detail) Detail is intended for storing any additional text type information Text of the notes can be edited and formatted Upon switching to another tab of the page, the system saves the information on the detail
Tab Audit	
Created by	Author of the entry Value from section Contacts Generated by the system automatically upon initially saving the card Read only
Created on	Date and time of creation Generated by the system automatically upon initially saving the card Read only Value from calendar



Field	Description
Modified by	Last person who modified the entry Value from section Contacts Generated by the system automatically each time upon saving the card Read only
Modified on	Date and time the entry was last modified Value from calendar Generated by the system automatically each time upon saving the card Read only
Tab Approvals	
Approvals	Standard process of approval For more detailed information see description in clause 12.5 Approval process
Tab Feed	
Feed	The tab displays chat history among the employees regarding this document

Configurable lookups of section Questionnaires

The system provides several configurable lookups which are used upon filling in the Questionnaire:

- Details in questionnaire
- NACE Classification
- NACE Division
- NACE Group
- Products & Services
- Questionnaire income source
- Questionnaire information blocks
- Questionnaire opening reason
- Questionnaire status
- Questionnaire type
- Questionnaire version
- Risk activity types
- Type of politically exposed person



5. Incidents

This section provides clear and precise mechanism of registering compliance incidents. Based on check of client's match in sanction lists, the system automatically generates incidents of the following types:

- Sanction list match
- Sanction list match regular check

Also, for verification purposes, there is an option to register an incident manually:

Person incident

The section is of standard structure that does not change in comparison to the basic version. Standard registry view of this section is provided below:

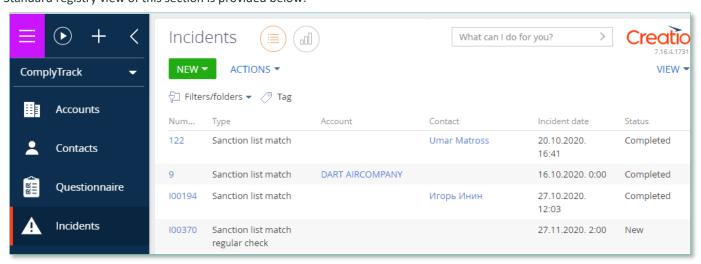


Image 4. View of section Incidents

Field	Description
Profile fields	
ID number	Unique incident number Field is filled in automatically in accordance with the set template Read only
Incident date*	Date when incident occurred Filled in automatically with current date value Editing possible after the card is saved for the first time In status Completed and Cancelled – read only
Type *	Incident type Value from lookup Risk case - Incident type Read only
Status *	Incident processing status Value from lookup Risk case - Incident status Editing possible



Field	Description
Regular check object	Value from section Accounts\Contacts
Deadline	Estimated incident resolution deadline Value from calendar Editing possible after the card is saved for the first time
Responsible	Name of the person in charge of the incident Value from section Contacts
Tab General	
Synopsis	Field is filled in automatically from a template upon registration of incident
Info getting date *	Date when information about the incident was received Filled in automatically with a current date value Value from calendar Editing possible after the card is saved for the first time
Result *	Actual outcome of the incident Value from lookup Risk case incidents result Set up in lookup Risk case - Incident type on a detail Available incident's results
Result (description)	Text field
Notes	Notes (detail) Report on the Sanction list matches found Described in detail in clause 12.9 Report on Person's Sanction List Match
Attachments	Attachments (detail) Intended for storing files and links related to the incident Upon registering an incident through email, all the files and links attached to that email will be stored on the detail
Related risk cases	Related risk cases (detail) One can add an existing investigation or register a new one
Features	Features (detail) Filled in through a mini-card Features in incident Characteristics available for the risk case type are indicated in lookup Risk case - Characteristics in incident type Automated adding of Characteristics available upon creating Incidents (see clause 12.8 Automated adding of Characteristics)
Tab Activities	
Activities	Activities (detail) Displays all the activities related to the Incident One can register a new activity by filling in the card Activities
E-mail	E-mail (detail) Displays all emails related to this incident Upon registering an incident through email, the message based on which the incident was registered is automatically attached on this detail One can create a new email letter by clicking +



Field	Description
Tab Audit	
Created by	Author of the entry Value from section Contacts Generated by the system automatically upon initially saving the card Read only
Created on	Date and time of creation Generated by the system automatically upon initially saving the card Read only Value from calendar
Modified by	Last person who modified the entry Value from section Contacts Generated by the system automatically each time upon saving the card Read only
Modified on	Date and time the entry was last modified Value from calendar Generated by the system automatically each time upon saving the card Read only
Due date (actual)	Actual date of completion of the incident Value from calendar The field is filled in automatically in statuses Completed and Cancelled Read only
History of changes	History of changes (detail) Automatically registers all the changes in the entry on this form
Lifecycle	Lifecycle (detail) This detail allows tracking all the stages of processing of the incident Entries on this detail are read only and are added automatically upon changing the status
Tab Feed	
Feed	The tab displays chat history among the employees regarding the Incident

Configurable lookups

The system provides several configurable lookups which are used upon filling in the Incident:

- Characteristics in incident type
- Risk case Incident origin
- Risk case Incident status
- Risk case Incident type
- Risk case incidents result



6. Risk cases

Section Risk cases provides the following options:

- digitally requesting, receiving and storing expert opinion, explanatory memos, documents and comments in a digital dossier:
- configuring online processes for approval, coordination and execution control of decisions made under the risk case in accordance with the procedures adopted in your company;
- configurable classification of dossiers, check-lists and processes;
- organization of a group of related risk cases;
- planning corrective measures regarding the detected deficiencies, coordination and issue of tasks for elimination of them;
- mechanism of configuration of decision-making processes regarding various kinds of risk cases;
- review for online process of client onboarding or in the course of a risk case process (incident or regular check);
- automated check of persons related to risk case in sanction lists.

Risk case section is designed to register the following types of investigations.

- Client blocking
- Suspicious request
- · Third party request: Partner request
- Third party request: State authority request
- Changes in customer file
- Client CDD/EDD
- New customer product risk assessment
- Transaction monitoring
- Client onboarding

The section is of standard structure that does not change in comparison to the basic version. Standard registry view of this section is provided below:

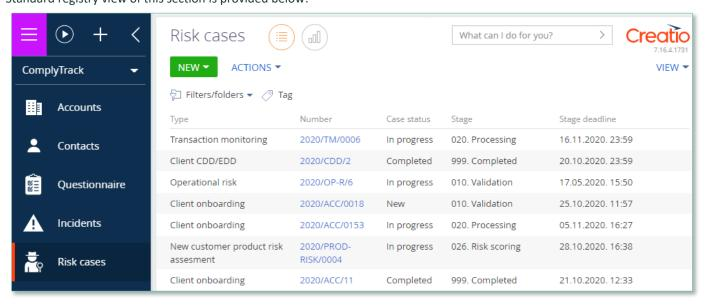


Image 5. Section Risk cases view



6.1. Client blocking

The reasons for registering a risk case of this type: failure to comply with the terms of the contract, fee payment default, failure to provide documents on time, suspicious transaction, suspicious documents.

Risk case card Client Blocking consists of a set of fields of general data, as well as several tabs, containing detailed information on the risk case, history and other additional information.

Field	Description
Profile fields	
Risk case deadline	Deadline by which review of risk case should be completed Determined automatically after initial saving of the card, in accordance with the setting Number of days in lookup Risk case - Type Read only
Account	Legal entity Value from section Accounts Mandatory field if Contact field is not filled in
Contact	Individual Value from section Contacts Mandatory field, if Account field is not filled in
Case status	Risk case status Filled in automatically according to the chosen stage in the status bar Read only
Actual case resolution date	Actual case resolution date Value from calendar Filled in automatically with a date of completion of risk case upon reaching the final stage Read only
Stage deadline	Deadline for completion of a certain stage of risk case Filled in automatically according to configured template in lookup Risk case - Type Read only
Stage	Risk case stage Can be changed in status bar Upon switching to each new stage, one can change the responsible person or group of persons responsible for this stage
Stage responsible group	Group of persons responsible at this stage of risk case Value from lookup System administration object
Stage responsible *	Person responsible at this stage of risk case Value from section Contacts
On work	Checkbox Not available at final stage
Tab Processing info	



Block of fields General	
Туре	Risk case type Filled in automatically upon registering Value from lookup Risk case - Type Read only
Subtype	Risk case subtype Filled in automatically upon registering Value from lookup Risk case - Subtype Read only
Purpose *	Purpose of the risk case Value from lookup Risk case purpose
Description	Short description of risk case Text field
Result	Result of the risk case Value from lookup Risk case - Result
Decision	Decision regarding the risk case Text field
Stage notes	Stage notes (detail) Text field Filled in through a mini-card Risk case stage notes
Tab Additional info	
Block of fields Miscellan	neous
Source	Source of the reason of occurrence of risk case Value from lookup Risk case - Source
Priority	Risk case priority Value from lookup Risk case - Priority
Features	Features characteristic to the risk case (detail) Filled in through a mini-card Features in risk case Characteristics available for this risk case type are provided in the lookup Risk case - Characteristics in risk case type Automated adding of Characteristics available upon creating a risk case (see clause 12.8 Automated adding of Characteristics)
Followers	Followers (detail) On this detail one can indicate a list of persons that are granted access to view information about the risk case, follow the process of resolving the risk case Value from section Contacts
Tab Relations	
Related accounts	Legal entities related to the risk case (detail) Form Accounts related to risk case
Related contacts	Individuals related to the risk case (detail) Form Contacts related to the risk case



Related risk cases	
Neiated Fish cases	Related risk cases (detail) Fill in a form Related risk cases
	Value from section Risk cases
Activities	Activities (detail)
Activities	Displays all the activities related to the risk case
	One can add a new activity by filling in the card Activities
E-mail	E-mail (detail)
	Displays all the emails related to this risk case
	One can create a new email letter by clicking $^+$
Tab Documents	
	Related documents (detail)
Related documents	Value from section Documents
	One can create a new document by clicking +
Attachments	Attachments (detail)
- Accountances	Intended for storing files and links related to this risk case
Tab Audit	
Created by	Author of the entry
	Value from section Contacts
	Generated by the system automatically upon initially saving the card
	Read only
Created on	Date and time of creation
	Generated by the system automatically upon initially saving the card
	Read only Value from calendar
Modified by	Last person who modified the entry
Widdined by	Value from section Contacts
	Generated by the system automatically each time upon saving the card
	Read only
Modified on	Date and time the entry was last modified
	Value from calendar
	Generated by the system automatically each time upon saving the card
	Read only
Object owner	Value from section Contacts
History of changes	History of changes (detail)
	Automatically registers all the changes in the entry on this form
	Lifecycle (detail)
Lifecycle	
Lifecycle	This detail allows tracking all the stages of processing of risk case
Lifecycle	
Lifecycle Tab Feed	This detail allows tracking all the stages of processing of risk case



Process of coordination of risk case Client blocking

Process participants: depending on the reason, two units can participate – Customer support and Compliance.

The sequence of stages of coordination is configured in lookup Risk case - Type (see description in clause 12.6 Description of fields and settings in lookup Risk case - Type)

For this risk case type there is the following set of stages designed:

011. Validation

020. Processing

999. Completed

997. Erroneously initiated

998. Rejected

6.2. Suspicious request

The reasons for registering a risk case of this type: transaction causing suspicions (the price does not match the market value of the product/service, there are questions regarding transportation conditions, does not match the type of activity declared by the client, etc.).

Risk case card Suspicious request consists of a set of fields of general data, as well as several tabs, containing detailed information on the risk case, history and other additional information.

Field	Description
Profile fields	
Risk case deadline	Deadline by which review of risk case should be completed Determined automatically after initial saving of the card, in accordance with the setting Number of days in lookup Risk case - Type Read only
Account	Legal entity Value from section Accounts Mandatory field if Contact field is not filled in
Contact	Individual Value from section Contacts Mandatory field, if Account field is not filled in
Case status	Risk case status Filled in automatically according to the chosen stage in the status bar Read only
Actual case resolution date	Actual case resolution date Value from calendar Filled in automatically with a date of completion of risk case upon reaching the final stage Read only
Stage deadline	Deadline for completion of a certain stage of risk case



Field	Description
	Filled in automatically according to configured template in lookup Risk case - Type Read only
Stage	Risk case stage Can be changed in status bar Upon switching to each new stage, one can change the responsible person or group of persons responsible for this stage
Stage responsible group	Group of persons responsible at this stage of risk case Value from lookup System administration object
Stage responsible *	Person responsible at this stage of risk case Value from section Contacts
On work	Checkbox Not available at final stage
Tab Processing info	
Block of fields General	
Туре	Risk case type Filled in automatically upon registering Value from lookup Risk case - Type Read only
Description	Short description of risk case Text field
Result	Result of the risk case Value from lookup Risk case - Result
Decision	Decision regarding the risk case Text field
Stage notes	Stage notes (detail) Text field Filled in through a mini-card Risk case stage notes
Tab Additional info	
Block of fields Miscellan	eous
Source	Source of the reason of occurrence of risk case Value from lookup Risk case - Source
Priority	Risk case priority Value from lookup Risk case - Priority
Features	Features characteristic to the risk case (detail) Filled in through a mini-card Features in risk case Characteristics available for this risk case type are provided in the lookup Risk case - Characteristics in risk case type Automated adding of Characteristics available upon creating a risk case (see clause 12.8 Automated adding of Characteristics)



Followers	Followers (detail) On this detail one can indicate a list of persons that are granted access to view information about the risk case, follow the process of resolving the risk case Value from section Contacts
Tab Relations	
Related accounts	Legal entities related to the risk case (detail) Form Accounts related to risk case
Related contacts	Individuals related to the risk case (detail) Form Contacts related to the risk case
Related risk cases	Related risk cases (detail) Fill in a form Related risk cases Value from section Risk cases
Activities	Activities (detail) Displays all the activities related to the risk case One can add a new activity by filling in the card Activities
E-mail	E-mail (detail) Displays all the emails related to this risk case One can create a new email letter by clicking +
Incidents	Incidents (detail) Value from section Incidents
Tab Documents	
Related documents	Related documents (detail) Value from section Documents One can create a new document by clicking +
Attachments	Attachments (detail) Intended for storing files and links related to this risk case
Tab Audit	
Created by	Author of the entry Value from section Contacts Generated by the system automatically upon initially saving the card Read only
Created on	Date and time of creation Generated by the system automatically upon initially saving the card Read only Value from calendar
Modified by	Last person who modified the entry Value from section Contacts Generated by the system automatically each time upon saving the card Read only
Modified on	Date and time the entry was last modified Value from calendar Generated by the system automatically each time upon saving the card



	Read only
Object owner	Value from section Contacts
History of changes	History of changes (detail) Automatically registers all the changes in the entry on this form
Lifecycle	Lifecycle (detail) This detail allows tracking all the stages of processing of risk case Entries on this detail are read only and are added automatically upon changing the status
Tab Feed	
Feed	The tab displays chat history among the employees regarding this document
reea	the tab displays chat history among the employees regarding this document

Process of coordination of risk case Suspicious request

Process participants: Compliance department employees send a request to Customer support service, who in turn contact the client.

The sequence of stages of coordination is configured in lookup Risk case - Type (see description in clause 12.6 Description of fields and settings in lookup Risk case - Type)

For this risk case type there is the following set of stages designed:

011. Validation

020. Processing

025. Information providing

030. Post processing

999. Completed

997. Erroneously initiated

998. Rejected

6.3. Third party request: Partner request

The reasons for registering a risk case of this type: Partner bank or Correspondent bank requests additional information about the transaction that is carried out through them, and in which our client is participating (direct partner or as part of the transaction chain).

Risk case card Third party request: Partner request can be of two types:

- Correspondent bank
- Partner

The card consists of a set of fields of general data, as well as several tabs, containing detailed information on the risk case, history and other additional information.

Field	Description
Profile fields	
Risk case deadline	Deadline by which review of risk case should be completed Determined automatically after initial saving of the card, in accordance with the setting Number
Misk case acadime	of days in lookup Risk case - Type



Field	Description
	Read only
Account	Legal entity Value from section Accounts Mandatory field if Contact field is not filled in
Contact	Individual Value from section Contacts Mandatory field, if Account field is not filled in
Case status	Risk case status Filled in automatically according to the chosen stage in the status bar Read only
Actual case resolution date	Actual case resolution date Value from calendar Filled in automatically with a date of completion of risk case upon reaching the final stage Read only
Stage deadline	Deadline for completion of a certain stage of risk case Filled in automatically according to configured template in lookup Risk case - Type Read only
Stage	Risk case stage Can be changed in status bar Upon switching to each new stage, one can change the responsible person or group of persons responsible for this stage
Stage responsible group	Group of persons responsible at this stage of risk case Value from lookup System administration object
Stage responsible *	Person responsible at this stage of risk case Value from section Contacts
On work	Checkbox Not available at final stage
Tab Processing info	
Block of fields General	
Туре	Risk case type Filled in automatically upon registering Value from lookup Risk case - Type Read only
Subtype	Risk case subtype Filled in automatically upon registering Value from lookup Risk case - Subtype Read only
Purpose *	Purpose of the risk case Value from lookup Risk case purpose
Description	Short description of risk case



_	
	Text field
Result	Result of the risk case Value from lookup Risk case - Result
Decision	Decision regarding the risk case Text field
Stage notes	Stage notes (detail) Text field Filled in through a mini-card Risk case stage notes
Tab Additional info	
Block of fields Miscell	laneous
Source	Source of the reason of occurrence of risk case Value from lookup Risk case - Source
Priority	Risk case priority Value from lookup Risk case - Priority
Features	Features characteristic to the risk case (detail) Filled in through a mini-card Features in risk case Characteristics available for this risk case type are provided in the lookup Risk case - Characteristics in risk case type Automated adding of Characteristics available upon creating a risk case (see clause 12.8 Automated adding of Characteristics)
Followers	Followers (detail) On this detail one can indicate a list of persons that are granted access to view information about the risk case, follow the process of resolving the risk case Value from section Contacts
Shortcomings	Shortcomings (detail) Text field Filled in through a mini-card
Tab Relations	
Related accounts	Legal entities related to the risk case (detail) Form Accounts related to risk case
Related contacts	Individuals related to the risk case (detail) Form Contacts related to the risk case
Related risk cases	Related risk cases (detail) Fill in a form Related risk cases Value from section Risk cases
Activities	Activities (detail) Displays all the activities related to the risk case One can add a new activity by filling in the card Activities
E-mail	E-mail (detail) Displays all the emails related to this risk case One can create a new email letter by clicking +



Tab Documents	
Related documents	Related documents (detail) Value from section Documents One can create a new document by clicking +
Attachments	Attachments (detail) Intended for storing files and links related to this risk case
Tab Audit	
Created by	Author of the entry Value from section Contacts Generated by the system automatically upon initially saving the card Read only
Created on	Date and time of creation Generated by the system automatically upon initially saving the card Read only Value from calendar
Modified by	Last person who modified the entry Value from section Contacts Generated by the system automatically each time upon saving the card Read only
Modified on	Date and time the entry was last modified Value from calendar Generated by the system automatically each time upon saving the card Read only
Object owner	Value from section Contacts
History of changes	History of changes (detail) Automatically registers all the changes in the entry on this form
Lifecycle	Lifecycle (detail) This detail allows tracking all the stages of processing of risk case Entries on this detail are read only and are added automatically upon changing the status
Tab Feed	
Feed	The tab displays chat history among the employees regarding this document

Process of coordination of risk case Third party request: Partner request

Process participants: employees of Compliance Department. In case of necessity, also Customer Support. Requests may come through correspondent relations department or directly to Compliance Department.

The sequence of stages of coordination is configured in lookup Risk case - Type (see description in clause 12.6 Description of fields and settings in lookup Risk case - Type)

For this risk case type there is the following set of stages designed:

011. Validation

020. Processing

025. Information providing



060. Supervision

070. Escalation

080. Document preparation

050. Informing

999. Completed

997. Erroneously initiated

6.4. Third party request: State authority request

The reasons for registering a risk case of this type: supervising authority is requesting information about the client, the transaction, current blocking of the client, blocking of funds and many other reasons.

Risk case Third party request: State authority request can have the following subtypes:

- DiTex
- FCMC
- FIU
- State revenue service
- Sworn bailiffs
- Police
- Court administration
- Insolvency administration

The card consists of a set of fields of general data, as well as several tabs, containing detailed information on the risk case, history and other additional information.

Field	Description
Profile fields	
Risk case deadline	Deadline by which review of risk case should be completed Determined automatically after initial saving of the card, in accordance with the setting Number of days in lookup Risk case - Type Read only
Account	Legal entity Value from section Accounts Mandatory field if Contact field is not filled in
Contact	Individual Value from section Contacts Mandatory field, if Account field is not filled in
Case status	Risk case status Filled in automatically according to the chosen stage in the status bar Read only
Actual case resolution date	Actual case resolution date Value from calendar Filled in automatically with a date of completion of risk case upon reaching the final stage Read only



Field	Description
Stage deadline	Deadline for completion of a certain stage of risk case Filled in automatically according to configured template in lookup Risk case - Type Read only
Stage	Risk case stage Can be changed in status bar Upon switching to each new stage, one can change the responsible person or group of persons responsible for this stage
Stage responsible group	Group of persons responsible at this stage of risk case Value from lookup System administration object
Stage responsible *	Person responsible at this stage of risk case Value from section Contacts
On work	Checkbox Not available at final stage
Tab Processing info	
Block of fields General	
Туре	Risk case type Filled in automatically upon registering Value from lookup Risk case - Type Read only
Subtype	Risk case subtype Filled in automatically upon registering Value from lookup Risk case - Subtype Read only
Purpose *	Purpose of the risk case Value from lookup Risk case purpose
Description	Short description of risk case Text field
Result	Result of the risk case Value from lookup Risk case - Result
Decision	Decision regarding the risk case Text field
Stage notes	Stage notes (detail) Text field Filled in through a mini-card Risk case stage notes
Tab Additional info	
Block of fields Miscellan	eous
Source	Source of the reason of occurrence of risk case Value from lookup Risk case - Source
Priority	Risk case priority



	Value from lookup Risk case - Priority
Features	Features characteristic to the risk case (detail) Filled in through a mini-card Features in risk case Characteristics available for this risk case type are provided in the lookup Risk case - Characteristics in risk case type Automated adding of Characteristics available upon creating a risk case (see clause 12.8 Automated adding of Characteristics)
Followers	Followers (detail) On this detail one can indicate a list of persons that are granted access to view information about the risk case, follow the process of resolving the risk case Value from section Contacts
Shortcomings	Shortcomings (detail) Filled in through a mini-card
Tab Relations	
Related accounts	Legal entities related to the risk case (detail) Form Accounts related to risk case
Related contacts	Individuals related to the risk case (detail) Form Contacts related to the risk case
Related risk cases	Related risk cases (detail) Fill in a form Related risk cases Value from section Risk cases
Activities	Activities (detail) Displays all the activities related to the risk case One can add a new activity by filling in the card Activities
E-mail	E-mail (detail) Displays all the emails related to this risk case One can create a new email letter by clicking +
Tab Documents	
Related documents	Related documents (detail) Value from section Documents One can create a new document by clicking +
Attachments	Attachments (detail) Intended for storing files and links related to this risk case
Tab Audit	
Created by	Author of the entry Value from section Contacts Generated by the system automatically upon initially saving the card Read only
Created on	Date and time of creation Generated by the system automatically upon initially saving the card Read only Value from calendar



Modified by	Last person who modified the entry Value from section Contacts Generated by the system automatically each time upon saving the card Read only
Modified on	Date and time the entry was last modified Value from calendar Generated by the system automatically each time upon saving the card Read only
Object owner	Value from section Contacts
History of changes	History of changes (detail) Automatically registers all the changes in the entry on this form
Lifecycle	Lifecycle (detail) This detail allows tracking all the stages of processing of risk case Entries on this detail are read only and are added automatically upon changing the status
Tab Feed	
Feed	The tab displays chat history among the employees regarding this document

Process of coordination of risk case Third party request: Partner request

Process participants: employees of Compliance Department. In case of necessity, employees of Customer Support Service and Legal Department.

The sequence of stages of coordination is configured in lookup Risk case - Type (see description in clause 12.6 Description of fields and settings in lookup Risk case - Type)

For this risk case type there is the following set of stages designed:

011. Validation

020. Processing

025. Information providing

060. Supervision

070. Escalation

080. Document preparation

050. Informing

999. Completed

997. Erroneously initiated

6.5. Changes in customer file

The reasons for registering a risk case of this type: changes in legal documents, changes in the list of founding members, the changes in the board, changes in the authorised representatives etc. Before the client will be able to operate normally, employees of Compliance department should check all the new documents and confirm that they comply with the regulatory requirements and company's policies.

Risk case subtype Changes in customer file can have the following subtypes:

- Change of beneficiary
- Change in customer structure
- Power of Attorney prolongation



• Change of representative

Risk case card Changes in customer file consists of a set of fields of general data, as well as several tabs, containing detailed information on the risk case, history and other additional information.

Field	Description
Profile fields	
Risk case deadline	Deadline by which review of risk case should be completed Determined automatically after initial saving of the card, in accordance with the setting Number of days in lookup Risk case - Type Read only
Account	Legal entity Value from section Accounts Mandatory field if Contact field is not filled in
Contact	Individual Value from section Contacts Mandatory field, if Account field is not filled in
Case status	Risk case status Filled in automatically according to the chosen stage in the status bar Read only
Actual case resolution date	Actual case resolution date Value from calendar Filled in automatically with a date of completion of risk case upon reaching the final stage Read only
Stage deadline	Deadline for completion of a certain stage of risk case Filled in automatically according to configured template in lookup Risk case - Type Read only
Stage	Risk case stage Can be changed in status bar Upon switching to each new stage, one can change the responsible person or group of persons responsible for this stage
Stage responsible group	Group of persons responsible at this stage of risk case Value from lookup System administration object
Stage responsible *	Person responsible at this stage of risk case Value from section Contacts
On work	Checkbox Not available at final stage
Tab Processing info	
Block of fields General	
Туре	Risk case type Filled in automatically upon registering



	Value from lookup Risk case - Type Read only
Subtype	Risk case subtype Filled in automatically upon registering Value from lookup Risk case - Subtype Read only
Result	Result of the risk case Value from lookup Risk case - Result
Decision	Decision regarding the risk case Text field
Stage notes	Stage notes (detail) Text field Filled in through a mini-card Risk case stage notes
Related questionnaires	Related questionnaires (detail) One can add a related questionnaire by clicking +
Person screening	Person screening (detail) Displays Account or Contact regarding whome the risk case is carried out, as well as all the related Contacts and Accounts More detailed description provided in clause 12.10 Detail Person screening
Tab Additional info	
Block of fields Miscellan	eous
Source	Source of the reason of occurrence of risk case Value from lookup Risk case - Source
Priority	Risk case priority Value from lookup Risk case - Priority
Features	Features characteristic to the risk case (detail) Filled in through a mini-card Features in risk case Characteristics available for this risk case type are provided in the lookup Risk case - Characteristics in risk case type Automated adding of Characteristics available upon creating a risk case (see clause 12.8 Automated adding of Characteristics)
Followers	Followers (detail) On this detail one can indicate a list of persons that are granted access to view information about the risk case, follow the process of resolving the risk case Value from section Contacts
Shortcomings	Shortcomings (detail) Filled in through a mini-card
Tab Relations	
Related accounts	Legal entities related to the risk case (detail)
	Form Accounts related to risk case



	Form Contacts related to the risk case
Related risk cases	Related risk cases (detail) Fill in a form Related risk cases Value from section Risk cases
Activities	Activities (detail) Displays all the activities related to the risk case One can add a new activity by filling in the card Activities
E-mail	E-mail (detail) Displays all the emails related to this risk case One can create a new email letter by clicking +
Incidents	Incidents (detail) Value from section Incidents
Tab Documents	
Related documents	Related documents (detail) Value from section Documents One can create a new document by clicking +
Attachments	Attachments (detail) Intended for storing files and links related to this risk case
Tab Audit	
Created by	Author of the entry Value from section Contacts Generated by the system automatically upon initially saving the card Read only
Created on	Date and time of creation Generated by the system automatically upon initially saving the card Read only Value from calendar
Modified by	Last person who modified the entry Value from section Contacts Generated by the system automatically each time upon saving the card Read only
Modified on	Date and time the entry was last modified Value from calendar Generated by the system automatically each time upon saving the card Read only
Object owner	Value from section Contacts
History of changes	History of changes (detail) Automatically registers all the changes in the entry on this form
Lifecycle	Lifecycle (detail) This detail allows tracking all the stages of processing of risk case Entries on this detail are read only and are added automatically upon changing the status



Tab Feed The tab displays chat history among the employees regarding this document

Process of coordination of risk case Changes in customer file

Process participants: Customer Support service and employees of Compliance Department.

The sequence of stages of coordination is configured in lookup Risk case - Type (see description in clause 12.6 Description of fields and settings in lookup Risk case - Type)

For this risk case type there is the following set of stages designed:

011. Validation

020. Processing

060. Supervision

025. Information providing

999. Completed

997. Erroneously initiated

998. Rejected

6.6. Client CDD/EDD

The reasons for registering a risk case of this type: due diligence is carried out after three months of operation (or in other term provided in the regulatory documents of the client) or upon reaching a certain financial turnover threshold in the account. Client's activity is being evaluated in terms of compliance with the information previously declared: line of business, turnover, partners, turnovers with partners, assessment of the provided supporting documents about the transactions etc.

Risk case card Client CDD/EDD consists of a set of fields of general data, as well as several tabs, containing detailed information on the risk case, history and other additional information.

Field	Description
Profile fields	
Risk case deadline	Deadline by which review of risk case should be completed Determined automatically after initial saving of the card, in accordance with the setting Number of days in lookup Risk case - Type Read only
Account	Legal entity Value from section Accounts Mandatory field if Contact field is not filled in
Contact	Individual Value from section Contacts Mandatory field, if Account field is not filled in
Case status	Risk case status Filled in automatically according to the chosen stage in the status bar Read only



Field	Description
Actual case resolution date	Actual case resolution date Value from calendar Filled in automatically with a date of completion of risk case upon reaching the final stage Read only
Stage deadline	Deadline for completion of a certain stage of risk case Filled in automatically according to configured template in lookup Risk case - Type Read only
Stage	Risk case stage Can be changed in status bar Upon switching to each new stage, one can change the responsible person or group of persons responsible for this stage
Stage responsible group	Group of persons responsible at this stage of risk case Value from lookup System administration object
Stage responsible *	Person responsible at this stage of risk case Value from section Contacts
On work	Checkbox Not available at final stage
Tab Processing info	
Block of fields General	
Туре	Risk case type Filled in automatically upon registering Value from lookup Risk case - Type Read only
Result	Result of the risk case Value from lookup Risk case - Result
Decision	Decision regarding the risk case Text field
Stage notes	Stage notes (detail) Text field Filled in through a mini-card Risk case stage notes
Related questionnaires	Related questionnaires (detail) One can add a related questionnaire by clicking +
Person screening	Person screening (detail) Displays Account or Contact regarding whom the risk case is carried out, as well as all the related Contacts and Accounts More detailed description provided in clause 12.10 Detail Person screeningDetail
Tab Additional info	
Block of fields Miscellan	eous
Source	Source of the reason of occurrence of risk case Value from lookup Risk case - Source



Priority	Risk case priority Value from lookup Risk case - Priority
Features	Features characteristic to the risk case (detail) Filled in through a mini-card Features in risk case Characteristics available for this risk case type are provided in the lookup Risk case - Characteristics in risk case type Automated adding of Characteristics available upon creating a risk case (see clause 12.8 Automated adding of Characteristics)
Followers	Followers (detail) On this detail one can indicate a list of persons that are granted access to view information about the risk case, follow the process of resolving the risk case Value from section Contacts
Shortcomings	Shortcomings (detail) Filled in through a mini-card
Tab Relations	
Related accounts	Legal entities related to the risk case (detail) Form Accounts related to risk case
Related contacts	Individuals related to the risk case (detail) Form Contacts related to the risk case
Related risk cases	Related risk cases (detail) Fill in a form Related risk cases Value from section Risk cases
Activities	Activities (detail) Displays all the activities related to the risk case One can add a new activity by filling in the card Activities
E-mail	E-mail (detail) Displays all the emails related to this risk case One can create a new email letter by clicking $^+$
Incidents	Incidents (detail) Value from section Incidents
Tab Documents	
Related documents	Related documents (detail) Value from section Documents One can create a new document by clicking $^{+}$
Attachments	Attachments (detail) Intended for storing files and links related to this risk case
Tab Audit	
Created by	Author of the entry Value from section Contacts Generated by the system automatically upon initially saving the card Read only



Created on	Date and time of creation Generated by the system automatically upon initially saving the card Read only Value from calendar
Modified by	Last person who modified the entry Value from section Contacts Generated by the system automatically each time upon saving the card Read only
Modified on	Date and time the entry was last modified Value from calendar Generated by the system automatically each time upon saving the card Read only
Object owner	Value from section Contacts
History of changes	History of changes (detail) Automatically registers all the changes in the entry on this form
Lifecycle	Lifecycle (detail) This detail allows tracking all the stages of processing of risk case Entries on this detail are read only and are added automatically upon changing the status
Tab Feed	
Feed	The tab displays chat history among the employees regarding this document

Process of coordination of risk case Client CDD/EDD

Process participants: two units can participate – Customer Support Service and Compliance department.

The sequence of stages of coordination is configured in lookup Risk case - Type (see description in clause 12.6 Description of fields and settings in lookup Risk case - Type)

For this risk case type there is the following set of stages designed:

020. Processing

025. Information providing

060. Supervision

070. Escalation

999. Completed

997. Erroneously initiated

6.7. New customer product risk assessment

The reasons for registering a risk case of this type: introduction of a new product/service for the clients.

Risk case card New customer product risk assessment consists of a set of fields of general data, as well as several tabs, containing detailed information on the risk case, history and other additional information.



Field	Description
Profile fields	
Risk case deadline	Deadline by which review of risk case should be completed Determined automatically after initial saving of the card, in accordance with the setting Number of days in lookup Risk case - Type Read only
Account	Legal entity Value from section Accounts Mandatory field if Contact field is not filled in
Contact	Individual Value from section Contacts Mandatory field, if Account field is not filled in
Case status	Risk case status Filled in automatically according to the chosen stage in the status bar Read only
Actual case resolution date	Actual case resolution date Value from calendar Filled in automatically with a date of completion of risk case upon reaching the final stage Read only
Stage deadline	Deadline for completion of a certain stage of risk case Filled in automatically according to configured template in lookup Risk case - Type Read only
Stage	Risk case stage Can be changed in status bar Upon switching to each new stage, one can change the responsible person or group of persons responsible for this stage
Stage responsible group	Group of persons responsible at this stage of risk case Value from lookup System administration object
Stage responsible *	Person responsible at this stage of risk case Value from section Contacts
On work	Checkbox Not available at final stage
Tab Processing info	
Block of fields General	
Туре	Risk case type Filled in automatically upon registering Value from lookup Risk case - Type Read only
Description	Short description of risk case Text field
Risk level	Value from lookup Client risk level



	Generated automatically based on the value in the field Risk value Read only
Risk value	Generated automatically from Risk case Read only
Result	Result of the risk case Value from lookup Risk case - Result
Decision	Decision regarding the risk case Text field
Risk case related product	Risk case related product (detail) One can add a related product by clicking + Value from lookup Risk scoring product
Stage notes	Stage notes (detail) Text field Filled in through a mini-card Risk case stage notes
Tab Additional info	
Block of fields Miscel	laneous
Source	Source of the reason of occurrence of risk case Value from lookup Risk case - Source
Priority	Risk case priority Value from lookup Risk case - Priority
Features	Features characteristic to the risk case (detail) Filled in through a mini-card Features in risk case Characteristics available for this risk case type are provided in the lookup Risk case - Characteristics in risk case type Automated adding of Characteristics available upon creating a risk case (see clause 12.8 Automated adding of Characteristics)
Followers	Followers (detail) On this detail one can indicate a list of persons that are granted access to view information about the risk case, follow the process of resolving the risk case Value from section Contacts
Tab Relations	
Related accounts	Legal entities related to the risk case (detail) Form Accounts related to risk case
Related contacts	Individuals related to the risk case (detail) Form Contacts related to the risk case
Related risk cases	Related risk cases (detail) Fill in a form Related risk cases Value from section Risk cases
Activities	Activities (detail) Displays all the activities related to the risk case One can add a new activity by filling in the card Activities



E-mail	E-mail (detail)
	Displays all the emails related to this risk case
	One can create a new email letter by clicking +
Incidents	Incidents (detail)
	Value from section Incidents
Tab Documents	
	Related documents (detail)
Related documents	Value from section Documents
	One can create a new document by clicking $^{+}$
	Attachments (detail)
Attachments	Intended for storing files and links related to this risk case
Tab Audit	
Created by	Author of the entry
	Value from section Contacts
	Generated by the system automatically upon initially saving the card
	Read only
Created on	Date and time of creation
	Generated by the system automatically upon initially saving the card
	Read only
	Value from calendar
Modified by	Last person who modified the entry
	Value from section Contacts
	Generated by the system automatically each time upon saving the card
	Read only
Modified on	Date and time the entry was last modified
	Value from calendar
	Generated by the system automatically each time upon saving the card
	Read only
Object owner	Value from section Contacts
History of changes	History of changes (detail)
	Automatically registers all the changes in the entry on this form
Lifecycle	Lifecycle (detail)
	This detail allows tracking all the stages of processing of risk case
	Entries on this detail are read only and are added automatically upon changing the status
Tab Feed	
Feed	The tab displays chat history among the employees regarding this document

Process of coordination of risk case New customer product risk assessment

Process participants: two units may participate – Customer Support service and Product Management Department. The sequence of stages of coordination is configured in lookup Risk case - Type (see description in clause 12.6 Description of fields and settings in lookup Risk case - Type)



For this risk case type there is the following set of stages designed:

010. Registration

020. Processing

025. Information providing

026. Risk scoring

060. Supervision

070. Escalation

090. Finalization

999. Completed

997. Erroneously initiated

998. Rejected

6.8. Transaction monitoring

The reasons for registering a risk case of this type: specifying information on the partner, transaction is unusual for the client, payment requisites are suspicious, dual-use item, partner/bank, country is in sanctions lists, etc.

Risk case card Transaction monitoring consists of a set of fields of general data, as well as several tabs, containing detailed information on the risk case, history and other additional information.

Field	Description
Profile fields	
Risk case deadline	Deadline by which review of risk case should be completed Determined automatically after initial saving of the card, in accordance with the setting Number of days in lookup Risk case - Type Read only
Account	Legal entity Value from section Accounts Mandatory field if Contact field is not filled in
Contact	Individual Value from section Contacts Mandatory field, if Account field is not filled in
Case status	Risk case status Filled in automatically according to the chosen stage in the status bar Read only
Actual case resolution date	Actual case resolution date Value from calendar Filled in automatically with a date of completion of risk case upon reaching the final stage Read only
Stage deadline	Deadline for completion of a certain stage of risk case Filled in automatically according to configured template in lookup Risk case - Type Read only
Stage	Risk case stage



Field	Description
	Can be changed in status bar Upon switching to each new stage, one can change the responsible person or group of persons responsible for this stage
Stage responsible group	Group of persons responsible at this stage of risk case Value from lookup System administration object
Stage responsible *	Person responsible at this stage of risk case Value from section Contacts
On work	Checkbox Not available at final stage
Tab Processing info	
Block of fields General	
Туре	Risk case type Filled in automatically upon registering Value from lookup Risk case - Type Read only
Description	Short description of risk case Text field
Result	Result of the risk case Value from lookup Risk case - Result
Decision	Decision regarding the risk case Text field
Stage notes	Stage notes (detail) Text field Filled in through a mini-card Risk case stage notes
Tab Additional info	
Block of fields Miscellan	eous
Source	Source of the reason of occurrence of risk case Value from lookup Risk case - Source
Priority	Risk case priority Value from lookup Risk case - Priority
Features	Features characteristic to the risk case (detail) Filled in through a mini-card Features in risk case Characteristics available for this risk case type are provided in the lookup Risk case - Characteristics in risk case type Automated adding of Characteristics available upon creating a risk case (see clause 12.8 Automated adding of Characteristics)
Followers	Followers (detail) On this detail one can indicate a list of persons that are granted access to view information about the risk case, follow the process of resolving the risk case Value from section Contacts



Tab Relations	
Related accounts	Legal entities related to the risk case (detail) Form Accounts related to risk case
Related contacts	Individuals related to the risk case (detail) Form Contacts related to the risk case
Related risk cases	Related risk cases (detail) Fill in a form Related risk cases Value from section Risk cases
Activities	Activities (detail) Displays all the activities related to the risk case One can add a new activity by filling in the card Activities
E-mail	E-mail (detail) Displays all the emails related to this risk case One can create a new email letter by clicking +
Incidents	Incidents (detail) Value from section Incidents
Tab Documents	
Related documents	Related documents (detail) Value from section Documents One can create a new document by clicking $^{+}$
Attachments	Attachments (detail) Intended for storing files and links related to this risk case
Tab Audit	
Created by	Author of the entry Value from section Contacts Generated by the system automatically upon initially saving the card Read only
Created on	Date and time of creation Generated by the system automatically upon initially saving the card Read only Value from calendar
Modified by	Last person who modified the entry Value from section Contacts Generated by the system automatically each time upon saving the card Read only
Modified on	Date and time the entry was last modified Value from calendar Generated by the system automatically each time upon saving the card Read only
Object owner	Value from section Contacts
History of changes	History of changes (detail)



	Automatically registers all the changes in the entry on this form
Lifecycle	Lifecycle (detail) This detail allows tracking all the stages of processing of risk case Entries on this detail are read only and are added automatically upon changing the status
Tab Feed	
Feed	The tab displays chat history among the employees regarding this document

Process of coordination of risk case Transaction monitoring

Process participants: may be participated by employees of Compliance/Monitoring Departments, Customer Support Service. The sequence of stages of coordination is configured in lookup Risk case - Type (see description 12.6 Description of fields and settings in lookup Risk case - Type)

For this risk case type there is the following set of stages designed:

020. Processing

025. Information providing

060. Supervision

070. Escalation

999. Completed

997. Erroneously initiated

998. Rejected

6.9. Client onboarding

The reasons for registering a risk case of this type: a person/entity wants to become a client of the financial institution, therefore full review of such client is performed in accordance with the methodology. In order to pass the review process successfully, the client should provide a full set of the necessary documents in accordance with the requirements of the financial institution, which are being evaluated along with the client themselves.

Risk case card Client onboarding consists of a set of fields of general data, as well as several tabs, containing detailed information on the risk case, history and other additional information.

Field	Description
Profile fields	
Risk case deadline	Deadline by which review of risk case should be completed Determined automatically after initial saving of the card, in accordance with the setting Number of days in lookup Risk case - Type Read only
Account	Legal entity Value from section Accounts Mandatory field if Contact field is not filled in
Contact	Individual Value from section Contacts



Field	Description
	Mandatory field, if Account field is not filled in
Case status	Risk case status Filled in automatically according to the chosen stage in the status bar Read only
Actual case resolution date	Actual case resolution date Value from calendar Filled in automatically with a date of completion of risk case upon reaching the final stage Read only
Stage deadline	Deadline for completion of a certain stage of risk case Filled in automatically according to configured template in lookup Risk case - Type Read only
Stage	Risk case stage Can be changed in status bar Upon switching to each new stage, one can change the responsible person or group of persons responsible for this stage
Stage responsible group	Group of persons responsible at this stage of risk case Value from lookup System administration object
Stage responsible *	Person responsible at this stage of risk case Value from section Contacts
On work	Checkbox Not available at final stage
Tab Processing info	
Block of fields General	
Туре	Risk case type Filled in automatically upon registering Value from lookup Risk case - Type Read only
Risk level	Value from lookup Client risk level Filled in automatically upon determining risk level Read only
Risk value	Filled in automatically upon determining risk value Read only
Result	Risk case result Value from lookup Risk case - Result
Decision	Decision regarding the risk case Text field
Stage notes	Stage notes (detail) Text field Filled in through a mini-card Risk case stage notes
Related questionnaires	Related questionnaires (detail)



	One can add a related questionnaire by clicking +
Person screening	Person screening (detail) Displays Account or Contact regarding whom the risk case is carried out, as well as all the related Contacts and Accounts More detailed description provided in clause 12.10 Detail Person screening
Tab Additional info	
Block of fields Miscel	laneous
Source	Source of the reason of occurrence of risk case Value from lookup Risk case - Source
Priority	Risk case priority Value from lookup Risk case - Priority
Features	Features characteristic to the risk case (detail) Filled in through a mini-card Features in risk case Characteristics available for this risk case type are provided in the lookup Risk case - Characteristics in risk case type Automated adding of Characteristics available upon creating a risk case (see clause 12.8 Automated adding of Characteristics)
Followers	Followers (detail) On this detail one can indicate a list of persons that are granted access to view information about the risk case, follow the process of resolving the risk case Value from section Contacts
Shortcomings	Shortcomings (detail) Filled in through a mini-card
Tab Relations	
Related accounts	Legal entities related to the risk case (detail) Form Accounts related to risk case
Related contacts	Individuals related to the risk case (detail) Form Contacts related to the risk case
Related risk cases	Related risk cases (detail) Fill in a form Related risk cases Value from section Risk cases
Activities	Activities (detail) Displays all the activities related to the risk case One can add a new activity by filling in the card Activities
E-mail	E-mail (detail) Displays all the emails related to this risk case One can create a new email letter by clicking $^+$
Tab Risk factors	
Risk factors	Risk factors (detail) One can add risk factors by clicking + Value from lookup Risk factor



Tab Documents	
Related documents	Related documents (detail) Value from section Documents One can create a new document by clicking +
Attachments	Attachments (detail) Intended for storing files and links related to this risk case
Tab Audit	
Created by	Author of the entry Value from section Contacts Generated by the system automatically upon initially saving the card Read only
Created on	Date and time of creation Generated by the system automatically upon initially saving the card Read only Value from calendar
Modified by	Last person who modified the entry Value from section Contacts Generated by the system automatically each time upon saving the card Read only
Modified on	Date and time the entry was last modified Value from calendar Generated by the system automatically each time upon saving the card Read only
Object owner	Value from section Contacts
History of changes	History of changes (detail) Automatically registers all the changes in the entry on this form
Lifecycle	Lifecycle (detail) This detail allows tracking all the stages of processing of risk case Entries on this detail are read only and are added automatically upon changing the status
Tab Feed	
Feed	The tab displays chat history among the employees regarding this document

Process of coordination of risk case Client onboarding

Process participants: may be participated by two units – Customer Support Service and Compliance Department.

The sequence of stages of coordination is configured in lookup Risk case - Type (see description in clause 12.6 Description of fields and settings in lookup Risk case - Type)

For this risk case type there is the following set of stages designed:

- 011. Validation
- 015. Verification
- 020. Processing
- 025. Information providing
- 026. Risk scoring



060. Supervision

070. Escalation

065. Overseeing

999. Completed

998. Rejected

Configurable lookups of section Risk cases

The system provides several configurable lookups which are used upon filling in the risk case:

- Risk case Subtype
- Risk case Characteristics in risk case type
- Risk case Priority
- Risk case Result
- Risk case Role in risk case
- Risk case Shortcoming type
- Risk case Source
- Risk case Stage
- Risk case Stage validation result
- Risk case Status
- Risk case Type
- Risk case purpose
- Risk case type in risk case result



7. Documents

Section Documents is designed for creating the necessary document libraries, regulating risk management, and ensures the following functions:

- Structured storage of important documents related to ensuring compliance (external regulatory documents, investigation documents, client's documents identification, registration and other documents);
- Linking risk catalogue with business processes.

The section is of standard structure that does not change in comparison to the basic version. Standard registry view of this section is provided below:

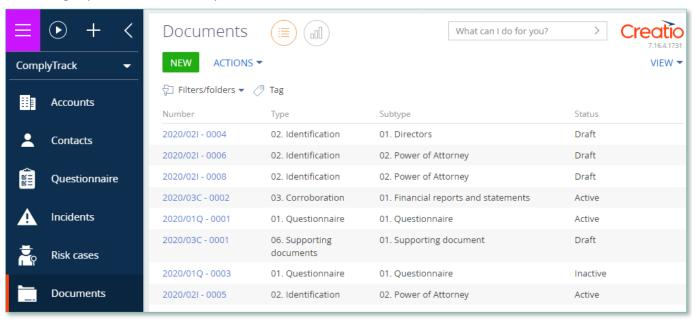


Image 6. View of section Documents

Documents card consists of a set of fields of general data, as well as several tabs. In order to create new entry, click



and fill in the fields on the page.

NB

By default, Status field shall be have value Draft.

Field	Description
Profile fields	
Number	Generated automatically upon saving the entry, according to the value provided in settings
External number	Text field
Type *	Document type Value from lookup Document type



Field	Description
Subtype	Document subtype Value from lookup Document subtype Tree structure Depends on the Type of document
Date*	Date of creating the document
Status *	Document status Value from lookup Document status
Valid to	Document's validity term Read only if document marked as Termless
Termless	Checkbox Cancels value in field Valid to
Account	Value from section Account
Contact	Value from section Contact
Tab General	
Document name	Text field
Description	Document description Text field
Attachments	Attachments (detail) Intended for storing files and links related to this document
Document properties	Features characteristic to the risk case (detail) Filled in through a mini-card Features in risk case Characteristics available for this risk case type are provided in the lookup Risk case - Characteristics in risk case type Automated adding of Characteristics available upon creating a risk case (see clause 12.8 Automated adding of Characteristics)
Tab Details	
Additional information	Is digitally signed – checkbox
Paper document	Original paper must be received – checkbox Received paper document – checkbox
Tab Relations	
Related accounts	Related accounts (detail)
	One can add a related Account, having indicated their role, by clicking $+$
Related questionnaires	Related questionnaires (detail)
	One can add a related questionnaire by clicking +
Related contacts	Related contacts (detail)
	One can add a related Contact, having indicated their role, by clicking $+$
Related documents	Related documents (detail)



Field	Description
	One can choose a document by clicking $+$
Related risk cases	Related risk cases (detail)
	One can choose an investigation by clicking +
Tab Activities	
Activities	Activities (detail) Displays all the activities related to the risk case One can add a new activity by filling in the card Activities
E-mail	E-mail (detail) Displays all the emails related to this risk case One can create a new email letter by clicking +
Tab Audit	
Created by	Author of the entry Value from section Contacts Generated by the system automatically upon initially saving the card Read only
Created on	Date and time of creation Generated by the system automatically upon initially saving the card Read only Value from calendar
Modified by	Last person who modified the entry Value from section Contacts Generated by the system automatically each time upon saving the card Read only
Modified on	Date and time the entry was last modified Value from calendar Generated by the system automatically each time upon saving the card Read only
History of changes	History of changes (detail) Automatically registers all the changes in the entry on this form
Tab Feed	
Feed	The tab displays chat history among the employees regarding this document

Configurable lookups

The system provides several configurable lookups which are used upon filling in the document:

- Characteristics in document type
- Document status
- Document subtype
- Document subtype classification
- Document type



8. Scoring models

The allows to set up different values for separate risk factors in order to configure the best possible model of risk score in compliance with the industry standard of the company and its business strategy. Screening models are used for determining client's risk score. The model consists of preconfigured characteristics, by which one can calculate the general risk level of the client (address, occupation, products/services used, financial background) and determine an integrated risk score.

The section is of standard structure that does not change in comparison to the basic version. Standard registry view of this section is provided below.

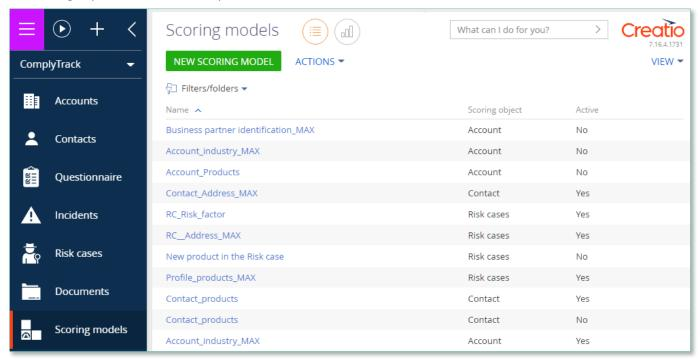


Image 7. View of section Scoring models

Scoring models card consists of a set of fields of general data, as well as several tabs. In order to create new entry, click

NEW SCORING MODEL

and fill in the fields on the page.

Field	Description		
Profile fields			
Name*	Model name Mandatory field		
Scoring object *	Value from lookup Scoring objects Defines an object regarding which the scoring is carried out Mandatory field		
Which parameter is scored?	Field for indicating more detailed client risk scoring parameter		



Field	Description		
Active	Checkbox Defines the topicality of the model at the given moment		
Tab Scoring rules			
Specify rules for assigning points	Specify rules for assigning points (detail) One can add a rule by clicking + On a detail Condition for assigning points one should indicate the field and the condition How many points to assign? – indicate the weight of the indicated risk factor		
Tab Audit			
Created by	Author of the entry Value from section Contacts Generated by the system automatically upon initially saving the card Read only		
Created on	Date and time of creation Generated by the system automatically upon initially saving the card Read only Value from calendar		
Modified by	Last person who modified the entry Value from section Contacts Generated by the system automatically each time upon saving the card Read only		
Modified on	Date and time the entry was last modified Value from calendar Generated by the system automatically each time upon saving the card Read only		

Configurable lookups

The system provides several configurable lookups which are used upon filling in the document:

Scoring objects

NB!

The system allows to indicate that the calculation of risk is carried out regarding one object, while in the rule one can also indicate fields from another object.



9. Risk scoring

This section displays results of risk scoring based on the client's parameters, registered relations and questionnaire data. The system is carrying out the risk scoring in automated mode. The system provides three types of scoring:

- Initial
 Upon onboarding, the client is undergoing a full due diligence and Initial Risk scoring is launched automatically in the course of coordination of a risk case at stage 026. Risk scoring;
- Ongoing
 Risk scoring is launched regularly according to the pre-set schedule (once in 24 hours, at midnight). Ongoing Risk scoring is calculated only for Contacts/Accounts with the type Client;
- New product
 Upon introducing a new product, one can run a preliminary risk scoring without adding it to the Client/ Account card, but just filling in the form of risk case New customer product risk assessment. In the course of coordination of a risk case on stage 026. Risk scoring, risk scoring with a type New Product is automatically launched.

The section is of standard structure that does not change in comparison to the basic version. Standard registry view of this section is provided below.

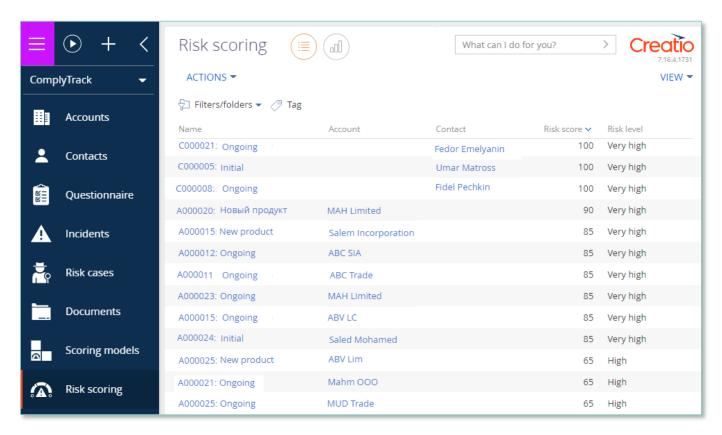


Image 8. View of section Risk scoring

Risk scoring card consists of a set of fields of general data, as well as several tabs.



Field	Description		
Profile fields			
Name	Client's code and risk scoring type Generated according to mask		
Client	Value from section Account/Contact		
Client code	Client's code from card Account/Contact		
Type *	Risk scoring type Value from lookup Risk scoring types		
Calculation date	Date and time of risk calculation Value from calendar		
Risk case	Risk case Related risk case, from which the risk scoring was initiated		
Risk score	Total risk score Numeric value Sum of all scores from the scoring models applied		
Risk level	Risk level Value from lookup Client risk level		
Tab General			
Risk scoring factors	Risk scoring factors This detail contains: name of the applied model, rule for risk calculation, score and conditions of calculation of final risk score		
Tab Attachments and n	notes		
Attachments	Attachments (detail) Intended for storing files and links related to the incident Upon registering an incident through email, all the files and links attached to that email will be stored on the detail		
Notes	Text field		
Tab Audit			
Created by	Author of the entry Value from section Contacts Generated by the system automatically upon initially saving the card Read only		
Created on	Date and time of creation Generated by the system automatically upon initially saving the card Read only Value from calendar		
Modified by	Last person who modified the entry Value from section Contacts Generated by the system automatically each time upon saving the card Read only		



Field	Description	
Modified on	Date and time the entry was last modified Value from calendar Generated by the system automatically each time upon saving the card Read only	
Tab Feed		
Feed	The tab displays chat history among the employees regarding this document	

Configurable lookups

The system provides several configurable lookups which are used upon filling in the document:

- Client risk level
- Risk scoring types

NB!

Result of all screening models is summed in final risk scoring.



10. Sanctions list

Section Sanctions list is basically an extended blacklist of possible sanctions. It helps detecting matches of persons' names in the blacklists. It is used in sections Incidents, Risk cases.

This section enables entry, storage and correcting of the blacklists of persons objectionable for the company's internal lists and external sanctions lists.

The section is of standard structure that does not change in comparison to the basic version. Standard registry view of this section is provided below:

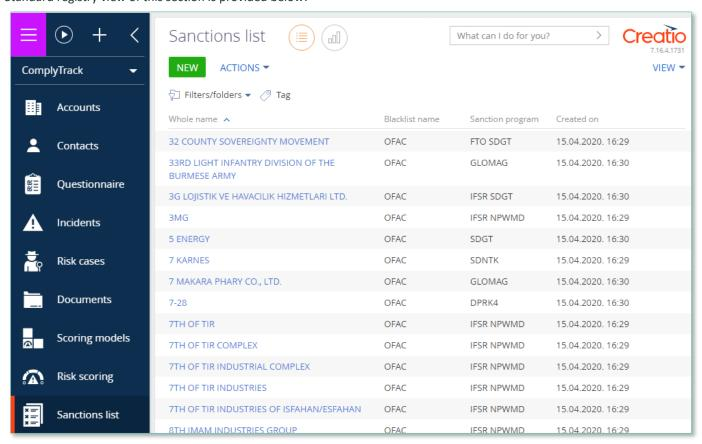


Image 9. View of section Sanctions list

Card of application consists of a set of fields of general data, as well as several tabs. In order to create new entry, click and fill in the fields on the page.



Field	Description		
Profile fields			
Blacklist entry Id	Text field		
Name Id	Text field		
Inclusion date	Date when the person was included in the sanctions list		



Field	Description			
	Value from calendar			
Туре	Value from lookup Risk case - Sanctions list type			
Blacklist name	Text field			
Deactivated	Checkbox Feature of topicality of the entry at the given moment			
Sanction program	Text field			
Legal basis	Text field			
Basis document link	Text field			
Tab General				
Block of fields Names				
Title	Text field			
Gender	Text field			
First name	Text field			
Second name	Text field			
Third name	Text field			
Column fourth name	Text field			
Name in original language	Text field			
Language	Text field			
Alias quality	Text field			
Whole name	Text field This field is used for setting the search for matches			
Block of fields Vessel	This field is used for secting the section for materies			
Vessel type	Text field			
Vessel flag	Text field			
Vessel call sign	Text field			
Vessel owner	Text field			
Vessel tonnage	Text field			
Vessel gross tonnage	Text field			
Tab Additional				
Addresses	Text field			
Passports	Text field			
Births	Text field			
Citizenships	Text field			



Field	Description		
Tab Attachments and notes			
Notes	Notes (detail) Detail is intended for storing any additional text type information Text of the notes can be edited and formatted Upon switching to another tab of the page, the system saves the information on the detail		
Attachments	Attachments (detail) Intended for storing files and links related to this List		
Tab Audit			
Created by	Author of the entry Value from section Contacts Generated by the system automatically upon initially saving the card Read only		
Created on	Date and time of creation Generated by the system automatically upon initially saving the card Read only Value from calendar		
Modified by	Last person who modified the entry Value from section Contacts Generated by the system automatically each time upon saving the card Read only		
Modified on	Date and time the entry was last modified Value from calendar Generated by the system automatically each time upon saving the card Read only		
Tab Feed			
Feed	The tab displays chat history among the employees regarding this document		

Configurable lookups

The system provides several configurable lookups which are used upon filling in the document:

- Risk case Sanctions list type
- Text comparison methods



11. Regular check

Section Regular check provides mechanism of automated daily check of Accounts and Contacts in sanctions lists.

The section is of standard structure that does not change in comparison to the basic version. Standard registry view of this section is provided below

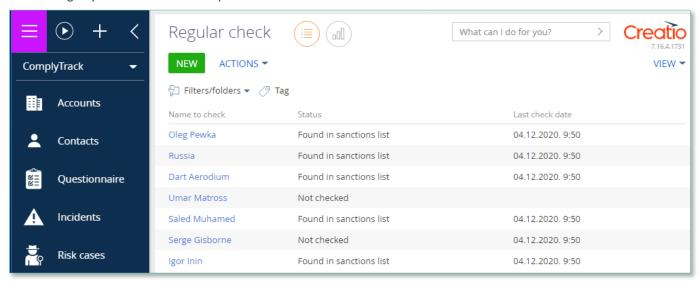


Image 10. View of section Regular check

Regular check card consists of a set of fields of general data, as well as several tabs. In order to create new entry, click

NEW and fill in the fields on the page.

Field	Description		
Profile fields			
Account	Value from section Accounts		
Contact	Value from section Contacts		
Active	Checkbox This checkbox activates or deactivates the regular check		
Tab General			
Name to check	Text field Automatically filled in with information from field Account/Contact Or it can be filled in manually		
Description	Text field		
Status	Check status Value from lookup Person control status Filled in automatically		



Field	Description			
Read only If status = Found in sanctions list, then an incident in type Sanctions list match regu generated automatically (see clause 5. Incidents)				
	In the Incident the fields are filled in and on the detail Notes a summary table of matches displayed (see clause12.9 Report on Person's Sanction List Match)			
Regular check log	Regular check log (detail) Records the result of search of match in Sanctions list			
Ignored sanctions list entries	Ignored sanctions list entries (detail) Intended for indicating the sanctions lists to be ignored upon search regarding this object			
Tab Attachments and r	notes			
Notes	Notes (detail) Detail is intended for storing any additional text type information Text of the notes can be edited and formatted Upon switching to another tab of the page, the system saves the information on the detail			
Attachments	Attachments (detail) Intended for storing files and links related to this List			
Tab Audit				
Created by	Author of the entry Value from section Contacts Generated by the system automatically upon initially saving the card Read only			
Created on	Date and time of creation Generated by the system automatically upon initially saving the card Read only Value from calendar			
Modified by	Last person who modified the entry Value from section Contacts Generated by the system automatically each time upon saving the card Read only			
Modified on	Date and time the entry was last modified Value from calendar Generated by the system automatically each time upon saving the card Read only			
Related Incidents	Related Incidents (detail) Displays related incidents regarding this object			
Tab Feed				
Feed	The tab displays chat history among the employees regarding this document			



Configurable lookups

The system provides several configurable lookups which are used upon filling in the document:

- Ignored sanctions list item release reason
- Object check types
- Person control status



12. Configurable System Details

12.1. Status change process

In sections where the workflow implies change of statuses, there is a special element on the page – status bar. It helps you to see in what status is the entry at any given time and quickly switch from one status to another. It helps to keep better focus on moving forward and makes the work more intuitive and simple.

Depending on the chosen status the colour of the status bar may change.

NB!

Status bar setup is carried out in case designer.

In order to process the risk case use the status bar and action panel which you can see in the upper side of the risk case page. Move forward in the process or case using status bar.

Change the status of the risk case using Status bar.



Image 11. Document status change

The order of switching from status to status is determined in the settings of each type of document. The change of status is duplicated to the field Status.

12.2. Attachments and notes

To work with additional materials in entries of the sections, the system is using a detail Attachments. This detail is available in every section of the system.

In the Attachments detail you can use the following display options:

tile view. Use it to display files and links to details as icons. The image of the icons will differ depending on the file extension.

NB!

Icons for various types of files can be set in the lookup [File extensions]. For the files having no defined type in this lookup, the system shall use default icon.

list view. In this view one can see all entries in the detail as a list of entries. Use this view if you need to delete a file or edit a link.



12.3. Details

The details are located in the form and are designed for storing any additional information. You can open and close the detail by clicking



Image 12. View of details in the form

One can add and configure the information to be displayed in detail by clicking through action Columns setup.

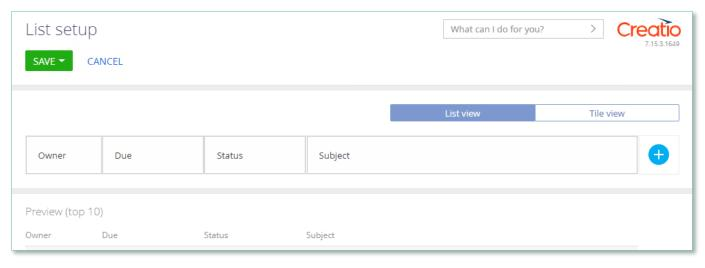


Image 13. Setup of information to be displayed in detail

User can individually change the sequence of columns and add new ones.

Administrator can set up and save the sequence and sets for all users. Administrator can change the arrangement of details in the form.

One can add a new document by clicking + and filling in the form.



12.4. Setting up access rights

You can control access to certain operations with the entries. There are three groups of such operations: Read, Edit and Delete. For example, access to operation "Read" means the user or group of users can view the entry in the section or on the entry page. For each operation there are two levels of access:

- Granted right to execute the operation of reading, amending or deleting an entry.
- Granted/delegation permitted the right to execute operations with the entry, as well as the right to control access to this operation.

NB!

Absence of any level of access means absence of access to the entry. By default the user who created the entry has the right to execute and delegate all the operations with the entry. Access to the entry created by you is set by default and configured by the system administrator.

In order to start managing access to the entry, open the page of this entry and in Actions menu choose Set up access rights.

12.5. Approval process

Adding approvals is carried out in tab Approvals. The view of the page is provided below:

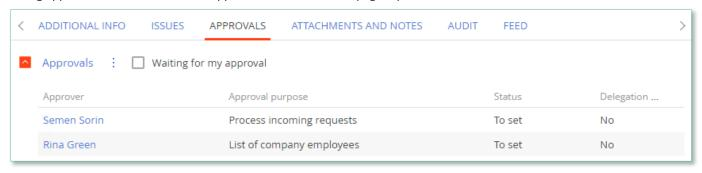


Image 14. Approval page view

Actions in the detail:

Approve – an action available only for users appointed by the approving person. Upon carrying out this action, a page is opened where approver can add a comment. After clicking "OK" the status of the approval shall automatically change to Positive.

Reject – the action is available only for users appointed by the approving person. Upon carrying out this action, a page is opened where approver can add a comment. After clicking "OK" the status of the approval shall automatically change to Negative.

Change approver – the action is available only for users appointed by the approving person. Upon carrying out this action a page will open to appoint a new approver (field Approval participant). After clicking "OK", the value in the field Participant will automatically change to the new value.



Configurable fields:

Field	Description	Туре	
Contact	In this field the approving person is registered	Lookup (lookup Contact)	
Role	A sign indicating the role of the approving person	Lookup (lookup Record keeping related employees role)	
Order number	Order number of the approving person. In this precise order the persons in charge of approval will receive the notifications.	Number	

Attention!

Upon adding new approval process an automated email notification is sent to the approving contacts, while the condition of inquiry for amendments is set from the system settings «Change Approval Status».

Also the person in charge of approval shall receive a notification on communication panel.

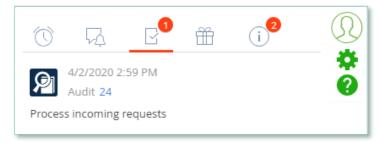


Image 15. Notification on communication panel

12.6. Description of fields and settings in lookup Risk case - Type

In lookup Risk case - Type one can find all the principal settings related to the risk cases.

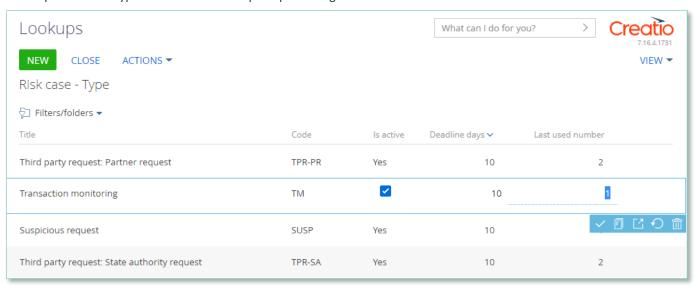


Image 16. Lookup Risk case - Type



- Title type name
- Code code of the type which is used for generating the index number of the risk case
- Deadline days number of days automatically granted for processing the risk case when it is created
- Last used number the last used number of this type which is used for generating the index number of the risk case
- Is active a checkbox about that this type of risk case is active

Each type of risk case contains separate fields and settings. They can be accessed by clicking Settings panel of the risk case provides three blocks which contain separate settings page:

1. Group of fields – Default access

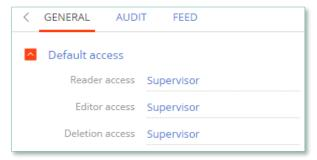


Image 17. Default access

- Reader access group of users, which upon generating this type of risk case is granted reading rights to the entry by default
- Editor access group of users, which upon generating this type of risk case is granted editing rights to the entry by default
- Deletion access group of users, which upon generating this type of risk case is granted deletion rights to the entry by default

2. Detail Stage

A separate page opens – Risk case stage settings

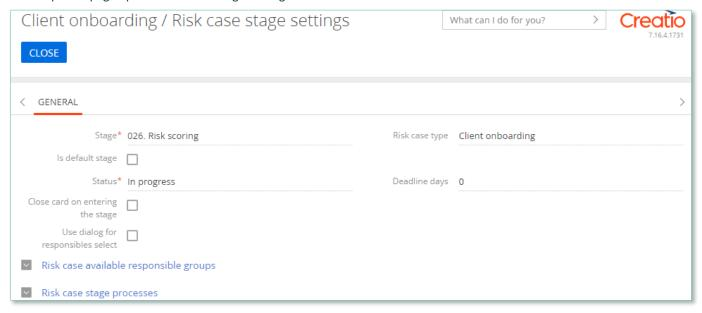


Image 18. Risk case stage settings



- Stage name of the stage (selected from lookup)
- Risk case type type of the risk case
- Is default stage checkbox about whether this stage is the initial one
- Status status that is set upon entering this stage
- Close card on entering this stage a checkbox about that the card of the risk case will be automatically closed upon entering this stage
- Deadline days number of days given for executing this stage (there is no validation for the total number of days for the risk case)

Group of fields Responsible on page Stages

Responsible		
Use specific responsible	Specific responsible	
Leave responsible		
Use previous stage responsible	Previous stage	
Reset responsible		

Image 19. Group of fields Responsible

- Use specific responsible checkbox about appointing a specific employee to be responsible for this stage
- Specific responsible employee responsible for the stage (choose from lookup of employees)
- Leave responsible to not make changes in the field Responsible
- Use previous stage responsible checkbox about appointing an employee responsible for the previous stage to be in charge of current stage
- Previous stage previous stage, which is used in setting Use previous stage responsible
- Reset responsible clear value in the field Responsible

Group of fields Responsible group on page Stages

Responsible grou	р		
Use specific responsible group		Specific responsible group	
Leave responsible group			

Image 20. Group of fields Responsible group

- Use specific responsible group a checkbox about that a specific group of responsible employees should be used
- Specific responsible group choice from lookup of certain group of employees responsible
- Leave responsible group a checkbox about that the responsible group remains unchanged



Group of fields Notifications on page Stages

^	Notifications	
	Send notification to responsibles	
	Send notification to author	
	Send notification to specific group	Notify specific group
	Send notification to followers	

Image 21. Group of fields Notifications

- Send notification to responsibles send a notification to persons responsible
- Send notification to author send a notification to the author
- Send notification to specific group send a notification to a specific group
- Notify specific group the group from the previous setting
- Send notification to followers send notification to the followers

Group of fields Email on page Stages

- Email						
Send email to responsibles		Email to responsible template				
Send email to author		Email to author template				
Send email to specific group						
Email specific group		Email to specific group template				
Send email to followers		Email to followers template				

Image 22. Group of Email fields

- Send email to responsibles send an email to the persons responsible
- Email to responsible template a template of email to the persons responsible
- Send email to author send an email to the author
- Email to author template a template of email to the author
- Send email to specific group send an email to a specific group
- Email to specific group a group for the previous setting
- Email to specific group template template of email for the specific group
- Send email to followers send an email to followers (from the detail Followers in the risk case)
- Email to followers template template of email to the followers



3. Detail Characteristics in risk case type



Image 23. Detail Characteristics in risk case type

- Characteristics characteristics available in this type of risk case
- Add as default a checkbox about that the characteristics will be added to the risk case automatically upon creating it

12.7. Management of Characteristics in Questionnaire

Lookup Characteristics is available in section Lookups in folder Characteristics management.

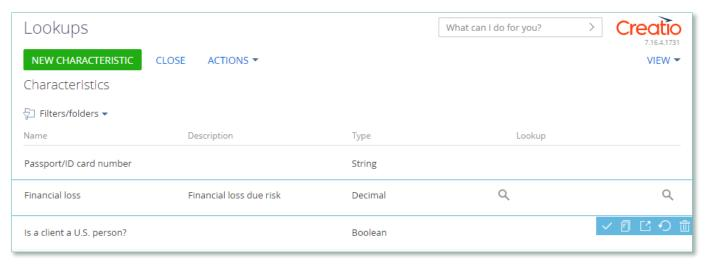


Image 24. View of lookup Characteristics

It contains various characteristic features. One can select the necessary one, click on the setting and choose the type of questionnaire in the characteristics window.



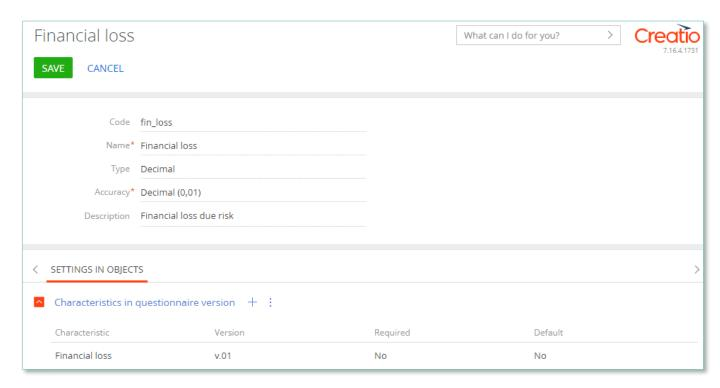


Image 25. Details Characteristics in questionnaire version

12.8. Automated adding of Characteristics

Upon creating a new document, in which adding characteristics is planned (for example, Incident, Risk case, Document), there is an option of automated adding designed. In lookups Characteristics, if there is checkbox value Yes in the column Add as default in the lookup settings, then the characteristic feature is added upon initial saving of the document.

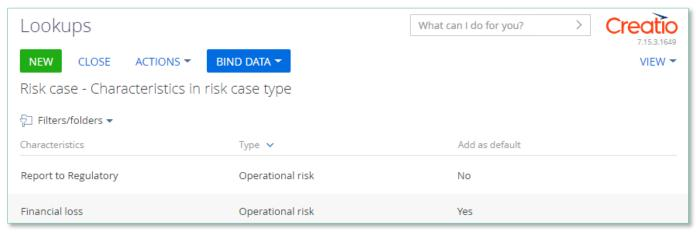


Image 26. Add to Characteristics by default



12.9. Report on Person's Sanction List Match

Search of match with the person is launched as follows:

- From the detail Person screening according to lists on a card Risk case (see detailed description in clause 12.10)
- In the results of the Regular check

The result of the check is automatically stored on the detail Notes in the incident and in the form Regular check.

Notes				
Entry name	List name	Inclusion date	Entry/list Id	Match score
Abd El Kader Mahmoud Mohamed El Sayed	EU	28.06.2007	1948/931	0.83
Abdel Khader Mahmoud Mohamed el Sayed	EU	17.06.2011	12682/931	0.83
Mohamed Salem	UN	15.09.2011	QDi.298- 4/QDi.298	0.83
Abdel Khader Mahmoud Mohamed el Sayed	UN	24.04.2002	QDi.065- 2/QDi.065	0.83

Image 27. Report on check for matches in sanctions lists

- Entry name name of the person, regarding with the system found a match;
- List name name of the sanctions list in which the match was found;
- Inclusion date date when the person was included in the list;
- Entry/list Id entry/list identification number;
- Match score percentage of the match found.

For determining the search parameters, use the following system settings:

Name	Description		
Fuzzy Logic Alg Rate	Defines percentage of threshold for match in phrases		
SanctionListStopWords	The set words will be ignored in the search in sanctions list		
SanctionListNameSeparators	The set characters will be perceived as word separators and assumed to be spaces between words		
SanctionsList hits amount into report	This is a setting of maximum number of matches that are displayed for the user		

In lookup Text comparison methods one should activate the necessary algorithm of recognition and comparison.



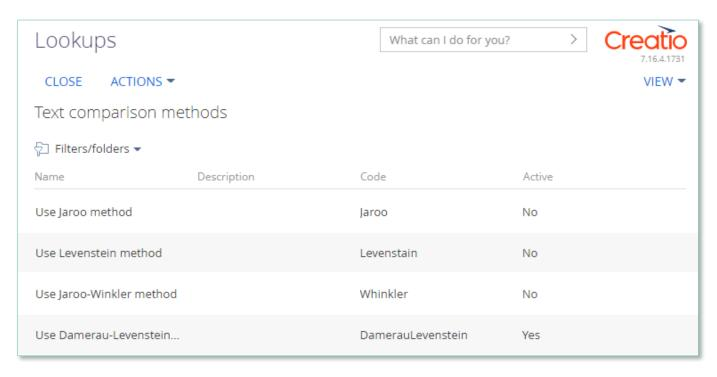


Image 28. Lookup Text comparison methods

12.10. Detail Person screening

In certain types of risk cases there is a detail Person screening. In this detail, the system is automatically indicating Account or Contact, regarding which the risk case is being carried out, as well as related Contacts and Accounts.

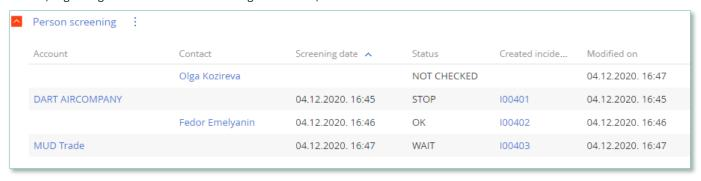


Image 29. Detail Person screening

- Initially the person is registered on the detail as NOT CHECKED;
- Click to launch search for matches in sanctions lists and choose action Check person;
- The system launches search for matches;
- In case of match detected in sanctions lists, the system changes the status on the detail to WAIT and generates an incident Sanction list match.
- Then the incident needs to be processed and led to final stage (see more in clause 5 Incidents)
- In case the result is Person blocked, then the status in the detail is changed to STOP;
- In case the result is Person allowed, then the status in the detail is changed to OK.



NB

Moving through stages of risk cases is regulated by the validations: the system is checking the status of person's screening in the lists and allows moving to the certain stage only upon completion of Person screening.

12.11. Universal validations

In lookup Universal validations settings for validation messages are stored.

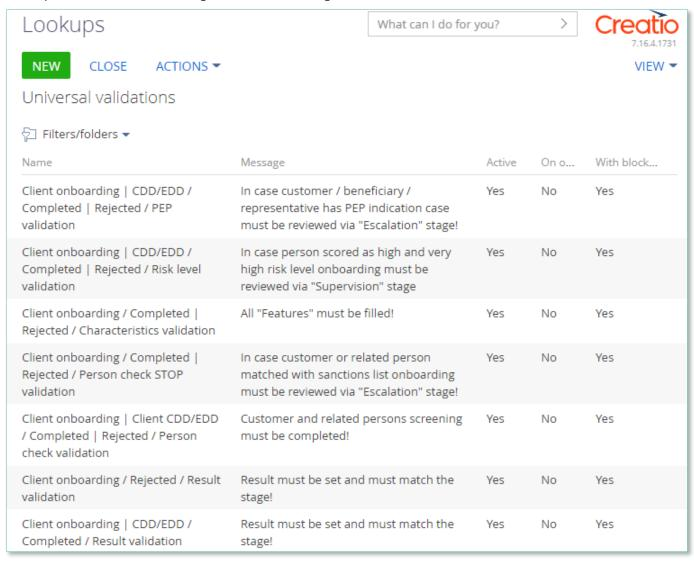


Image 30. Lookup Universal validations

Moving through stages of risk cases is regulated by the validations: the system is checking the status of person's screening in the lists, filling in the characteristics and allows moving to the certain stage.